








Kelly Schulz - Sonar Mobile Product Manager

How to use IoT to optimize the supply chain

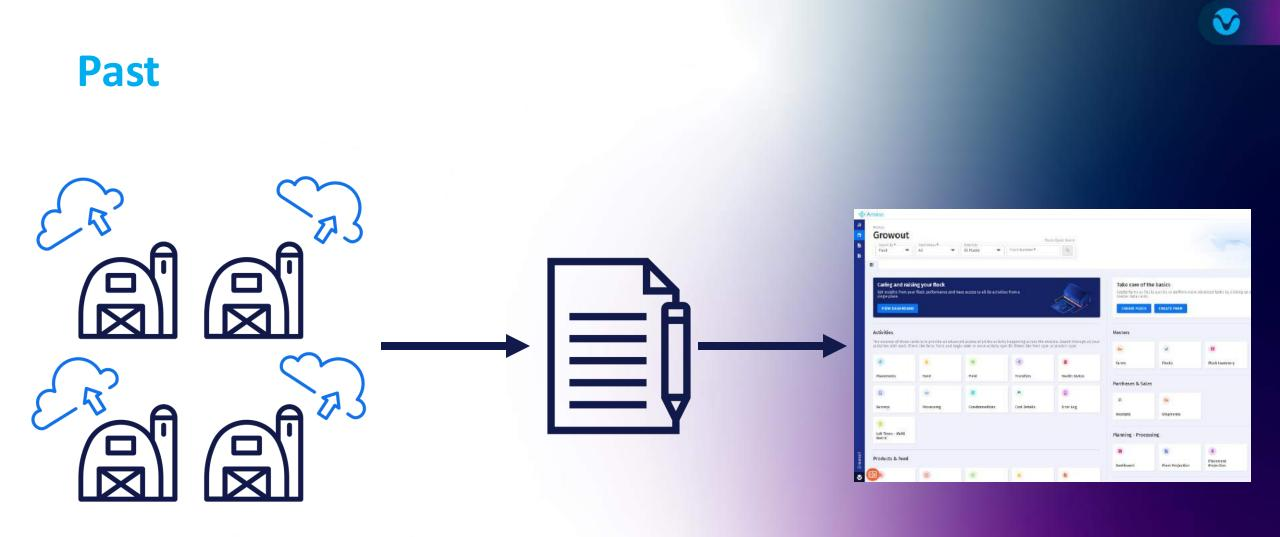
Ū

SF:

IoT Everywhere!









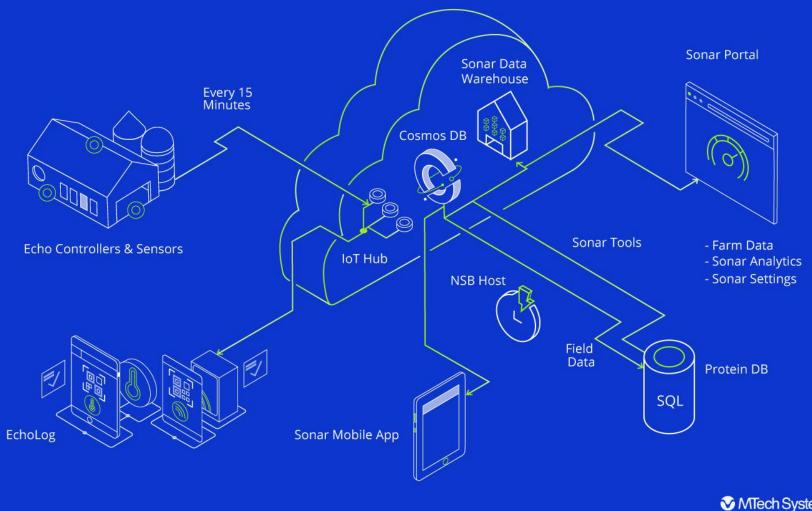
Past







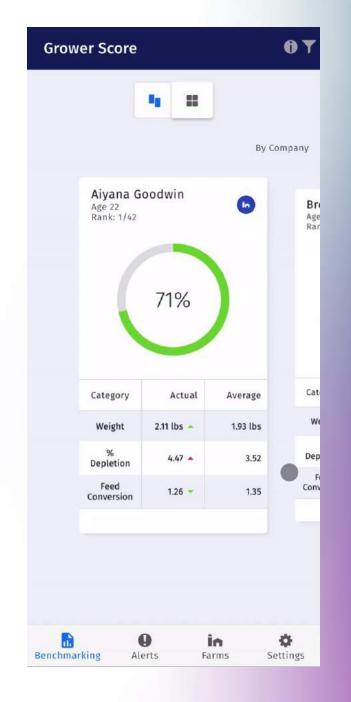
September 20th-22nd, 2022 MTech Users Conference



MTech Systems

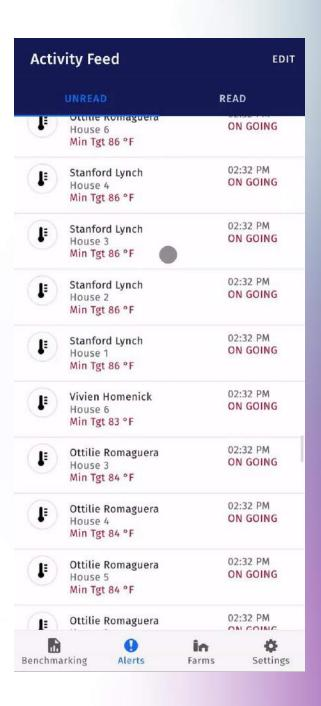


Benchmark performance by company or past flocks





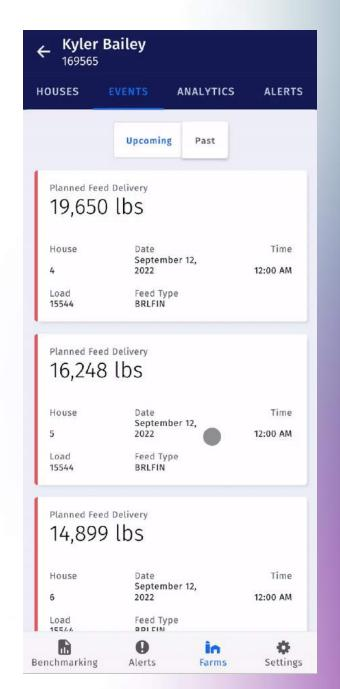
Easily monitor your farms ...and receive alerts!





View upcoming and past events from Protein or Amino

- Placements
- Feed
- Processing
- More to come!



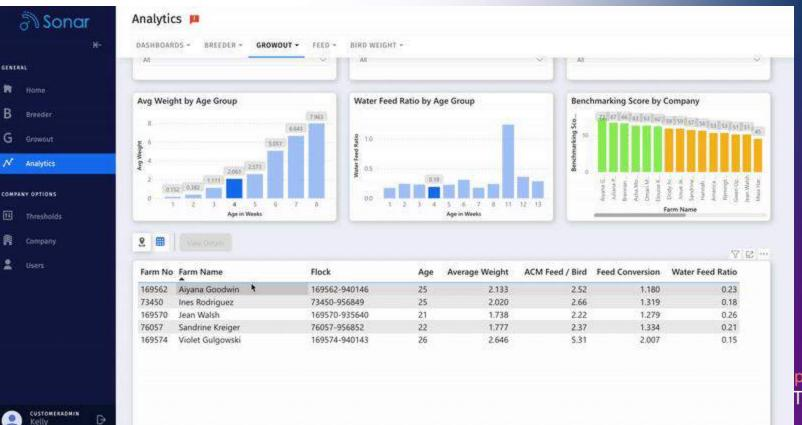


Compare your current and past flock statistics to gauge performance

← Aiyana 169562	Goodw	in	•
HOUSES	EVENTS	ANALYTIC	ALERTS
Comparison	Act	tive Flock	Last Sold
Current			Age : 25
Statistic		Current	Last Flock
% Depletion	5.	66 % 🔺	3.97 %
Weight	2.7	7 lbs 🔺	2.40 lbs
Weight Gain	0.1	4 lbs 💌	0.17 lbs
Feed Cons / Bird	3.3	3 lbs 🔻	3.37 lbs
Feed Conversion		1.20 💌	1.41
Water Cons /			i.
ife of Flock	% Deple	tion *	
% Depletion	ı		× ۲
CURRENT ↓ 5.66 %			LAST 3.97 %
6.00			Г
	0		



All your data at your fingertips for deep analysis



ptember 20th-22nd, 2022 Tech Users Conference

Build and share your own dashboards for custom views

Rome Breeder	 RDS DARD MY DASHBOARDS								NEW D	АЗНВОАН	RD
Growout Analytics											Column
	Dashboard Name	*	Creation Date	٠	Last Updated Date	٣	Dashboard Owner	٣	Main Dashboard	Ψ.	
NPANY OFTIONS	Default View		08/08/2022		08/08/2022		kelly.milis.schulz@gmail.com		122		
Thresholds	My Dashboard		09/12/2022		09/12/2022		kelly.mills.schulz@gmail.com				
Company											

tember 20th-22nd, 2022 ech Users Conference

Use Sonar data in Amino to optimize your supply chain

Growout				Flocks Quick Search				**	•
Flock Flock All	•	Date Sold All Flocks	Flock Number *	9					
Search Field 🔶 🔶									0-
earch Records - Field								+ NE	W FIELD TRANSACTION
Filters 🔒 😫 Q	٩ ٩	Edit By	Post						
Farm ID 💌		Edit Record	House ID	↑ Date :	Age i	Record Source Type	Water Consumption	Temperature 1	Humidity :
Source Type *		1 .	01	01/08/2022	2	Sonar	1,122.000	32.23	66.00
Juna		/ =	01	02/08/2022	3	Sonar	0.000	0.00	0.00
Flock ID 👻		/ =	03	03/08/2022	1	Sonar	760.000	33.53	66.55
- Transaction Date 01/08/2022 - 12/09/2 🛅		1.	04	03/08/2022	Ţ	Sonar	590.000	33.23	67.30
Post Status		/ =	02	03/08/2022	1	Sonar	410.000	33.16	62.28
All		1.1	01	03/08/2022	4	Sonar	1,817.000	32.16	70.02
		/ =	D6	03/08/2022	1	Sonar	345.000	33.75	63.10
		/ =	05	03/08/2022	1	Sonar	433.000	33.14	63.95
		/ =	07	04/08/2022	S.1.	Sonar	870.000	33.62	67,51
		/ :	09	04/08/2022	1	Sonar	470.000	33.35	63.83
		/ =	08	04/08/2022	1	Sonar	836.000	33.23	63.47
		/ :	03	04/08/2022	2	Sonar	1,366.000	32.81	67.57
		/ =	04	04/08/2022	2	Sonar	1,135.000	32.84	67.13
		1 2 3 4	5 > >I 200	👻 ltems per page				<u>_</u> 1	of 5 pages (824 items)


mber 20th-22nd, 2022 h Users Conference

Future

- Additional ML to improve data cleansing, predictions, and analysis
- Prescriptive analytics
- Additional species
- Deeper integration with Amino
- Additional hardware partnerships







mtechsystems.io